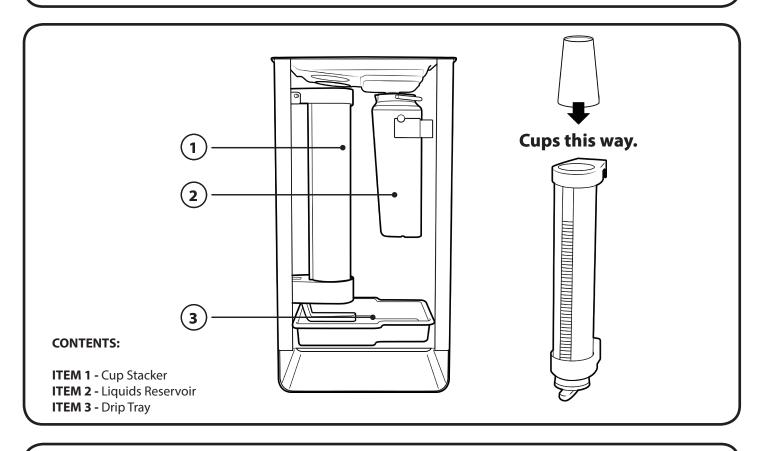


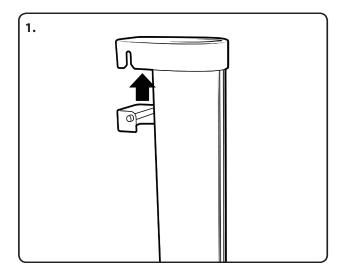
## **ELECTRA™ CUP RECYCLING**

## **OPERATOR INSTRUCTIONS**

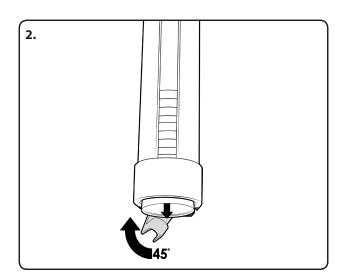
IMPORTANT NOTE: PLEASE ENSURE THAT ALL RELEVANT PERSONNEL READ THE POINTS LISTED WITHIN THIS LEAFLET AND THAT A COPY IS GIVEN TO STAFF INVOLVED WITH THE INSTALLATION AND MAINTENANCE OF THIS PRODUCT SAFETY NOTE: PLEASE REFER TO 'THE MANUAL HANDLING OPERATIONS REGULATIONS 1992' DURING HANDLING.



## **Emptying Cup Stacker**




To transport the cup stacker (Item 1), lift off the bracket.

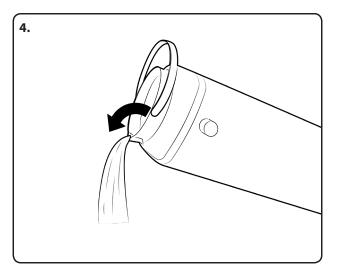


To remove the cups, move the quick release to the right.

## **Emptying Liquid Reservoir**



To empty or clean, remove the reservoir (Item 2) from the bracket.



Carefully dispose of the liquid. Proceed in cleaning the reservoir.



Glasdon ELECTRA IS A TRADEMARK OR REGISTERED TRADEMARK OF GLASDON GROUP OR ITS SUBSIDIARIES IN THE U.K. AND OTHER COUNTRIES

• A planned maintenance schedule or regular inspection is recommended, replacing components as necessary.

Replacement components are available direct from GLASDON.

GLASDON cannot be held responsible for claims arising from incorrect installation, unauthorised modifications or misuse of the product.

Issue 1 - December 2018 - Stock No. C000/0522 - DWG No. 07B-354-108

© Copyright DECEMBER 2018

Glasdon UK Ltd reserve the right to alter specifications without prior notice.



Preston New Road BLACKPOOL Lancashire FY4 4UL Fax: (01253) 600410 Fax: (01253) 792558 e-mail: sales@glasdon-uk.co.uk web: www.glasdon.com